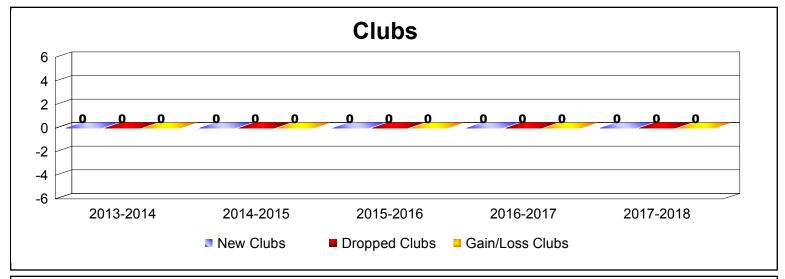
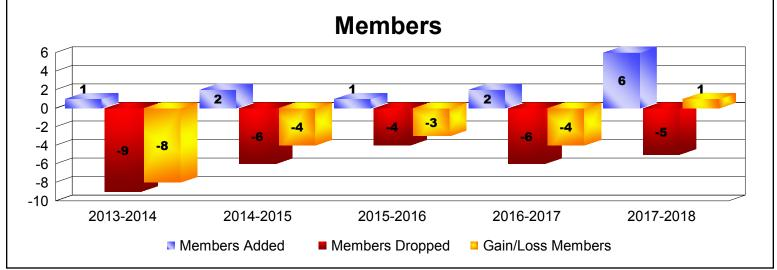
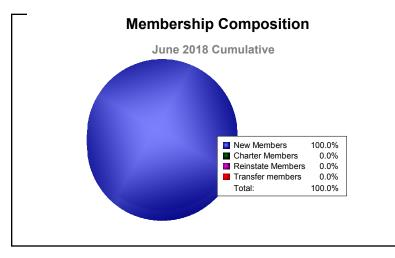
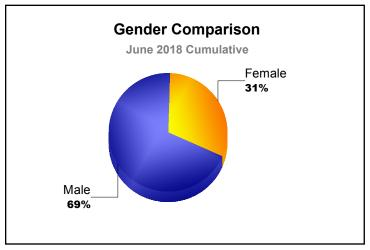
District 45 VERMONT As of June 2018 Cumulative

Year	New Clubs	Dropped Clubs	Gain/ Loss Clubs	New Members	Charter Members	Reinstate Members	Transfer Members	Total Member Added	Total Members Dropped	Gain/ Loss Members
2013-2014	0	0	0	1	0	0	0	1	-9	-8
2014-2015	0	0	0	2	0	0	0	2	-6	-4
2015-2016	0	0	0	1	0	0	0	1	-4	-3
2016-2017	0	0	0	2	0	0	0	2	-6	-4
2017-2018	0	0	0	6	0	0	0	6	-5	1
Average	0	0	0	2	0	0	0	2	-6	-4





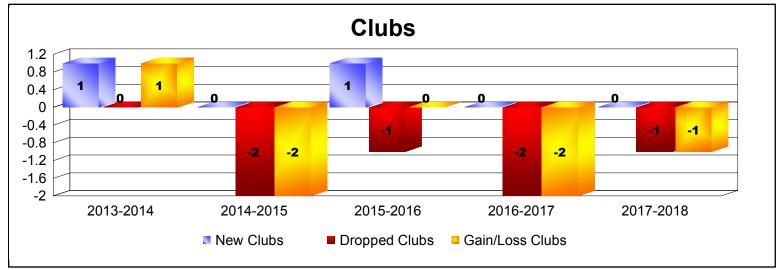


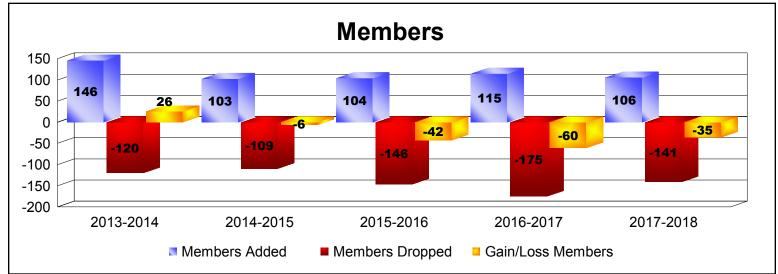


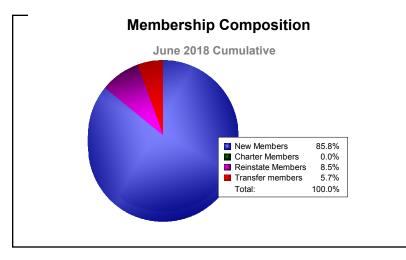
MBR0065 Page 1 of 2 8/27/2018 9:21:34AM

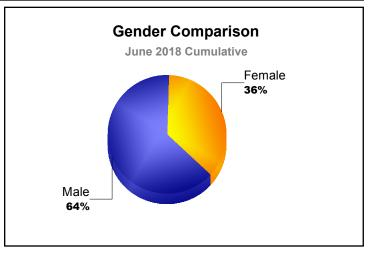
District 45 VERMONT As of June 2018 Cumulative

Year	New Clubs	Dropped Clubs	Gain/ Loss Clubs	New Members	Charter Members	Reinstate Members	Transfer Members	Total Member Added	Total Members Dropped	Gain/ Loss Members
2013-2014	1	0	1	107	25	7	7	146	-120	26
2014-2015	0	-2	-2	97	3	3	0	103	-109	-6
2015-2016	1	-1	0	79	21	2	2	104	-146	-42
2016-2017	0	-2	-2	102	0	10	3	115	-175	-60
2017-2018	0	-1	-1	91	0	9	6	106	-141	-35
Average	0	-1	-1	95	10	6	4	115	-138	-23









MBR0065 Page 2 of 2 8/27/2018 9:21:34AM